

User Guide: Student

National Olympiad for Scientific Creativity (Ibdaa)

1



Access to Service



Via the Website

You can register on the website via any tablet or personal computer and go to the website: www.mawhiba.org



Via Mobile Application





Steps



Log in to your account on Mawhiba website and browse the list of services



Access to register for the service and request participation



Submit application for participation and registration



Confirm personal and educational data and acknowledge the conditions



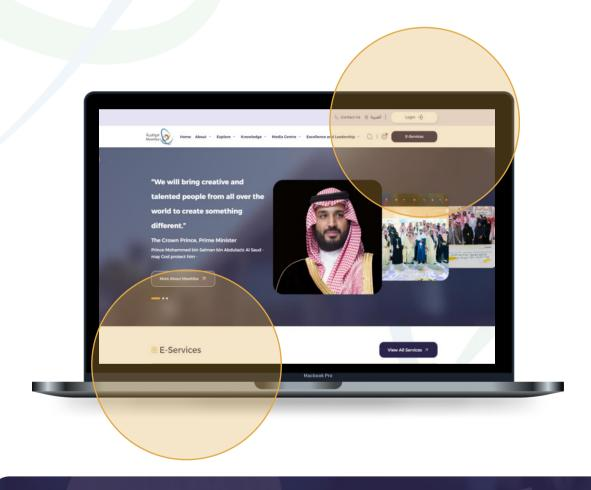
Project Registration

We wish you a distinguished digital experience



Registration Steps

- 1 Log in through Mawhiba website: www.mawhiba.org
- From the homepage you can select the "E-Services" Button.

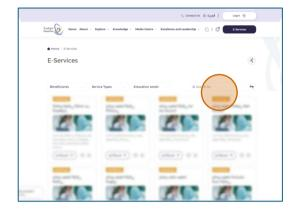


✓ Note

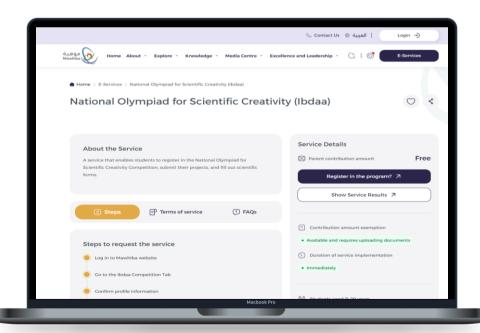
Registration for the service must be open. You can also access the service directly through the link sent to you via text message or email.



- Access to register for the Service: "National Olympiad for Scientific Creativity (Ibdaa)"
- On the E-Services screen
 Click on The service Link



- 3 Submit a "Registration Request"
- On the service details screen Click on (Register) Button.

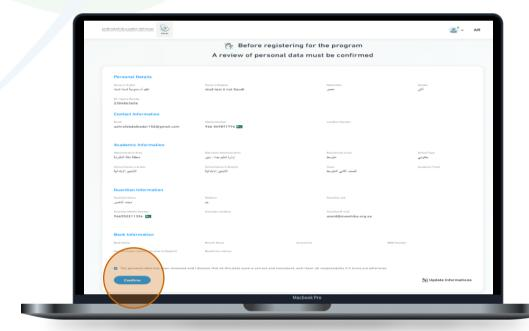






Confirm your Personal and Educational Information

- In this step, your personal data and contact information will appear to ensure that they are correct and updated.
- · You need to update your educational information..
- Then, agree on the Information Validity Statement... then click on the (Confirm) Button.



1

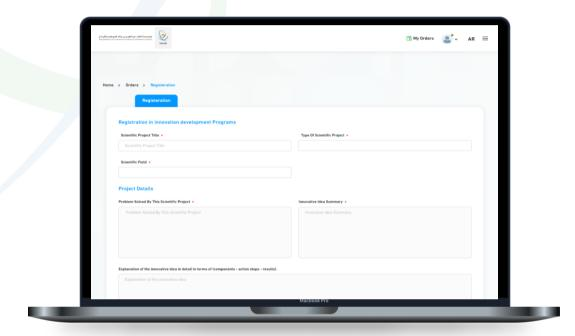
Note

In the first stage of registration for the Olympiad, only registration request and confirmation of personal data are required. Project Registration will be added in the second stage according to the schedule announced by Mawhiba



5 Project Registration

 In the second stage of the Olympiad registration, you will be able to register your project that you want to participate in the Olympiad with.



- Enter your project data and attach the required files.. (You need to download the template files for the project summary and plan, fill them out and upload them as attachments).
 - then click on the (Save & Send) Button



نتمنى لكم تجربة رقمية مميزة We wish you a Distinguished Digital Experience



www.mawhiba.org





